Synthesized Function Generators

DS345 — 30 MHz function and arbitrary waveform generator



\cdot 1 μ Hz to 30.2 MHz frequency range

- \cdot 1 μ Hz frequency resolution
- · Sine, square, ramp, triangle & noise
- · Phase-continuous frequency sweeps
- · AM, FM, burst and phase modulation
- · 16,300 point arbitrary waveforms
- · 10 MHz reference input
- · RS-232 and GPIB interfaces (opt.)

DS345 Function/Arb Generator

The DS345 is a full-featured 30 MHz synthesized function generator that uses an innovative Direct Digital Synthesis (DDS) architecture. It generates many standard waveforms with excellent frequency resolution (1 μ Hz), and has versatile modulation capabilities including AM, FM, Burst, PM and frequency sweeps. It also generates arbitrary waveforms with a fast 40 Msamples/s update rate.

Functions and Outputs

The DS345 generates sine waves and square waves at frequencies up to 30.2 MHz, and triangle and ramp waveforms up to 100 kHz. The frequency resolution for all functions is 1 μ Hz. In addition to the standard waveforms, the unit also provides a wideband (10 MHz) white noise source.

Both the function output and a TTL SYNC output are available through floating, front-panel BNC connectors. Both outputs have 50 Ω output impedances and may be floated up to ±40 V relative to earth ground. The amplitude of all function outputs is adjustable from 10 mVpp to 10 Vpp with 3-digit resolution, and can be displayed in Vp, Vpp, Vrms or dBm. In addition, standard TTL and ECL output levels can be selected.

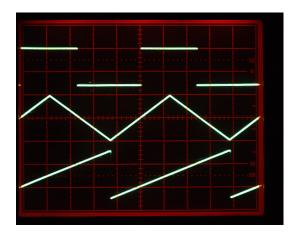
Additional useful connectors are provided on the rear panel. A trigger input is used to trigger arbitrary waveforms, modulation patterns, sweeps and bursts, while a TTL trigger output is provided to allow synchronization of external



· DS345 ... \$1595 (U.S. list)

devices to sweeps and bursts. A sweep output generates a 0 to 10 V ramp synchronous with frequency sweeps. The sweep marker outputs allow specified portions of a frequency sweep to be highlighted on an oscilloscope.

A 10 MHz rear-panel input allows the DS345 to be synchronized to an external timebase. A 10 MHz rear-panel output allows multiple DS345s to be phase locked together.

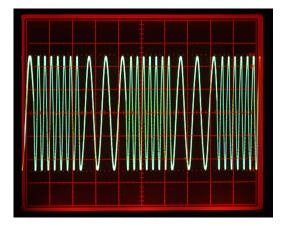


Square, triangle and ramp waveforms

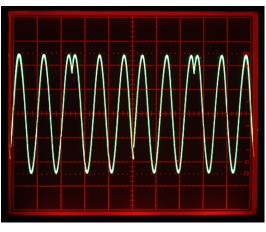
Modulation

The DS345 offers a wide variety of modulation options. It contains an internal modulation generator which can modulate any of its standard waveforms except noise. The modulation waveform can be a sine, square, triangle, ramp or an arbitrary waveform. Modulation rates from 1 mHz to 10 kHz can be selected.

The modulation generator can provide amplitude modulation (AM), frequency modulation (FM), and phase modulation (PM). When using AM, modulation depths of ± 100 % can be



Frequency modulation

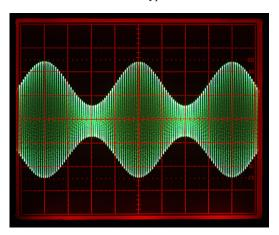


Phase modulation

selected with 1 % resolution. Negative values of modulation correspond to Double Sideband Suppressed Carrier (DSBSC) modulation. FM spans can be selected with 1 μ Hz resolution, and phase modulation can be set between 0° and 7200° with 0.001° resolution.

External Amplitude Modulation

In addition to the internal modulation generator, the output waveform can be amplitude modulated by an external signal applied to the rear-panel AM input. This input is always active — even when other modulation types are turned on.

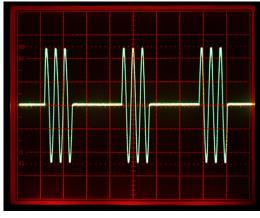


Amplitude modulation

Burst Modulation

You can generate tone bursts of any output function except noise. In burst mode, the DS345 will output an exact number of complete waveform cycles after receiving a trigger. By adjusting the phase, you can control where in the waveform the burst begins. While using burst mode, the maximum





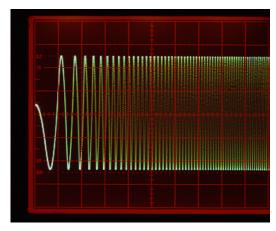
Burst modulation

frequency for sine waves and square waves is 1 MHz, while triangles and ramps are limited to 100 kHz. Burst mode may be used with arbitrary waveforms at any frequency.

Frequency Sweeps

The DS345 can frequency sweep any of its function outputs (except noise). You can sweep up or down in frequency using linear or log sweeps. Unlike conventional function generators, there are no annoying discontinuities or band-switching artifacts when sweeping through certain frequencies. The DS345's DDS architecture inherently allows it to perform smooth, phase-continuous sweeps over it's entire frequency range.

Two sweep marker frequencies can be specified. When the sweep crosses either of the marker frequencies, a TTL transition is generated at the rear-panel MARKER output to allow synchronization of external devices.

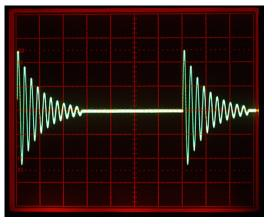


Frequency sweep

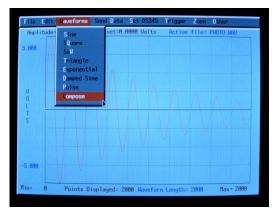
Arbitrary Waveform Capability

The DS345 isn't just a function generator. It's also a full-featured arbitrary waveform generator. Output waveforms have 12-bit vertical resolution, and can be played back at rates up to 40 Msamples/s.

Since composing complex arbitrary waveforms at the keyboard can be a tedious task, Arbitrary Waveform Composer (AWC) software is provided at no charge. AWC is a menu-based program which lets you create and edit arbitrary waveforms on the screen, store them, and download them to the DS345.



Arbitrary waveform



AWC software



DS345 Specifications

 $<1 \,\mu s$ to settle within 0.1 % of final

value at full output

output

Ha **Frequency Range** Max. Freq. Resolution Sine 30.2 MHz 1 µHz Square 30.2 MHz 1μHz $1 \, \mu Hz$ Ramp 100 kHz Triangle 100 kHz $1\,\mu Hz$ Sq Noise 10 MHz (Gaussian weighting) Ris Arbitrary 10 MHz 40 MHz/N (sample rate) As Ov Output Source impedance 50 **Ω** Ra Output may float up to $\pm 40\,\mathrm{V}$ Grounding Ris (AC+DC) relative to earth ground. Linearity Settling time Amplitude Range 0.01 to 10 Vpp (50 Ω), 20 Vpp (Hi-Z) Resolution 3 digits (DC offset: 0 V) Sine wave accuracy (0 VDC offset) 5 to 10 Vpp $\pm 0.2 \, dB (1 \, \mu Hz \text{ to } 20 \, MHz)$ ±0.5 dB (20 MHz to 30.2 MHz) 0.01 to 5 Vpp $\pm 0.4 \,\mathrm{dB}$ (1 µHz to 20 MHz) $\pm 0.5 \, \text{dB} (20 \, \text{MHz} \text{ to } 30.2 \, \text{MHz})$ Square wave accuracy $\pm 3\%$ (1 µHz to 100 kHz) Ra 5 to 10 Vpp $\pm 6\%$ (100 kHz to 20 MHz) Re $\pm 15\%$ (20 MHz to 30.2 MHz) 0.01 to 5 Vpp $\pm 5\%$ (1 µHz to 100 kHz) $\pm 8\%$ (100 kHz to 20 MHz) ±18% (20 MHz to 30.2 MHz) ±3% (>5Vpp) Triangle, ramp and arbitrary accuracy $\pm 5\%$ (<5 Vpp) **DC Offset** Range $\pm 5 \text{ V}$ (limited such that |VAC peak| + |VDC| < 5 VResolution 3 digits (VAC=0) 1.5% of setting + 0.2 mV Accuracy (DC only) $\pm 0.8 \,\mathrm{mV}$ to $\pm 80 \,\mathrm{mV}$, depending on AC and DC settings **Sine Wave**

-45 dBc (non-harmonic, typ.) Spurious components -55 dBc in a 30 kHz band (typ.) Phase noise centered on the carrier, exclusive of discrete spurious signals Sub-harmonic $\leq -50 \, dBc$

rmonic distortion	<i>Level</i> <-55 dBc <-45 dBc <-35 dBc	<i>Frequency Range</i> DC to 100 kHz 0.1 MHz to 1 MHz 1 MHz to 10 MHz
	<-25 dBc	10 MHz to 30 MHz
uare Wave		
se/fall time ymmetry ershoot	<15 ns (10% to 90%), at full output <1% of period + 4 ns <5% of peak to peak amplitude at full output	
mps, Triangle and	l Arbitrary Wa	veforms
se/fall time nearity		Hz Bessel filter) Ill-scale output

Arbitrary Waveforms

Sample rate	$40 \text{ MHz/N}, \text{ N} = 1 \text{ to } 2^{34} - 1$
Memory length	8 to 16,300 points
Resolution	12 bits (0.025 % of full scale)

Phase

ange	$\pm 7199.999^{\circ}$ with respect to arbitrary
	starting phase
esolution	0.001°

Amplitude Modulation

Source	Internal (sine, square, triangle or ramp) or External
Depth	0 to 100% AM or DSBSC
Rate	0.001 Hz to 10 kHz (internal),
	15 kHz max. (external)
Distortion	<-35 dB at 1 kHz, 80 % depth
DSB carrier	<-35 dB (typ.) at 1 kHz modulation
	rate (DSBSC)
External input	$\pm 5 \mathrm{V}$ for 100% modulation,
	$100 \mathrm{k}\Omega$ impedance, $15 \mathrm{kHz} \mathrm{BW}$

Frequency Modulation

Source	Internal (sine, square, triangle, ramp
	or arbitrary)
Rate	0.001 Hz to 10 kHz
Span	1 µHz to 30.2 MHz (100 kHz for
	triangle, ramp)



DS345 Specifications

Phase Modulation

Frequency Sweep

Source Rate Span Internal (sine, square, triangle, ramp) 0.001 Hz to 10 kHz ±7199.999°

TypeLinear or log, phase continuousWaveformUp, down, up-down, single sweepTime0.001 s to 1000 sSpan $1 \mu \text{Hz}$ to 30.2 MHz (to 100 kHz for
triangle, ramp)MarkersTwo markers may be set at any
sweep point (TTL output)Sweep output0 to 10 V linear ramp signal,
synchronized to sweep

Burst Modulation

Waveform	Any waveform except noise may be
	burst modulated.
Frequency	Sine and square to 1 MHz,
	Triangle and ramp to 100 kHz,
	Arbitrary to 40 MHz sample rate
Count	1 to 30,000 cycles/burst (1 µs to
	500 s burst time limits)

Trigger Generator

Source	Single, Internal, External, Line	
Rate (internal)	0.001 Hz to 10 kHz	
	(2-digit resolution)	
External trigger	Positive or negative edge, TTL	
Output	TTL level	

Standard Timebase

Accuracy	±5 ppm (20 °C to 30 °C)
Aging	5 ppm/year
Input	$10 \text{MHz/N} \pm 2 \text{ppm}$ (N = 1 to 8),
	1 Vpp minimum input level
Output	$10 \text{MHz}, >1 \text{Vpp sine into } 50 \Omega$

Optional Timebase

Type Stability Aging Allan variance (1 s) Ovenized AT-cut oscillator <0.01 ppm, 20 °C to 60 °C<0.001 ppm/day< 5×10^{-11}

General

Interfaces	Opt. RS-232 (300 to 19.2 kbaud, DCE) and GPIB with DOS based arbitrary waveform software (AWC). All instrument functions are controllable over
	the interfaces.
Non-volatile memory	Nine sets of instrument settings can
	be saved and recalled.
Dimensions	8.5"×3.5"×13" (WHD)
Weight	10 lbs.
Power	50 W, 100/120/220/240 VAC,
	50/60 Hz
Warranty	One year parts and labor on defects in materials and workmanship



DS345 rear panel (with Opt. 01)

Ordering Information

DS345	30 MHz function/arb. generator	\$1595
Option 01	GPIB, RS-232 and arb. software	\$495
Option 02	10 ppb OCXO timebase	\$650
O345RMD	Double rack mount kit	\$100
O345RMS	Single rack mount kit	\$100



phone: (408)744-9040 www.thinkSRS.com