Julabo

CORIO CD-601F Refrigerated / heating circulator

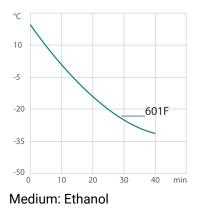
Refrigerated / heating circulators of the CORIO CD series distinguish themselves with a great price-to-performance ratio. Durable and dependable, they are suitable for a wide range of standard and routine work in both laboratories and industrial environments.

Product features

- Models for internal and external applications
- Bright, white, easy to read display
- Very quiet
- USB connection
- Integrated pump connection M16×1
- · easy switching between internal and external circulation
- Bath lid and drain tap included
- Removable ventilation grid
- Refrigeration unit without side vents
- Class III (FL) according to DIN 12876-1
- Space-saving cooling coil design provides more usable space in the bath tank

Heat-up time

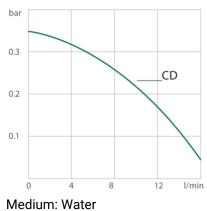
Cool-down time



°C 150 601F 100 50 0 25 50 75 min

Medium: Thermal





Adde

Performance values

230V/50Hz (Schuko Plug - CEE 7/4 Plug Type F)				
Heating capacity kW	2			
Viscosity max. cSt	50			
Pump capacity flow rate I/min	15			
Pump capacity flow pressure psi	5.1			
Power consumption A	14			



Order No.			9012705.03				
			9012703.03				
Cooling capacity (Ethanol)							
°C	20	0	-10	-20	-30		
kW ¹	0.6	0.46	0.29	0.18	0.06		
Refrigerant stage 1							
Refrigerant	R449A						
Filling weight g	150						
Global Warming Potential 1 R449A	for 1397						
Carbon dioxide equivalent	t 0.2095	5					

¹ Performance specifications measured in accordance with DIN 12876. Cooling capacities up to 20 °C measured with ethanol; over 20 °C with thermal oil unless otherwise specified. Performance specifications apply at an ambient temperature of 20 °C. Performance values may differ with other bath fluids.

Technical data

Available voltage versions		Cooling		
Order No.	9 012 705		Cooling of compressor	1-stage Air
Available voltage versions:				
9012705.01	100V/50-60Hz (Nema N5-15 Plug) (R452A)			
9012705.02	115V/60Hz (Nema N5-15 Plug) (R449A)			
9012705.03	230V/50Hz (Schuko Plug - CEE 7/4 Plug Type F) (R449A)			
9012705.03.chn	230V/50Hz (CN Plug) (R449A)			
9012705.04	230V/50Hz (UK Plug Type BS1363A) (R449A)			
9012705.05	230V/50Hz (CH (R449A)	Plug Type SEV 1011)		
9012705.13	230V/60Hz (Nen	na N6-20 Plug) (R449A)		
Bath			Other	
Bath tank		Stainless steel	Classification	Classification III (FL)
Bath cover		integrated	IP Code	IP 21
Usable bath opening in. (W x L / D)	8.7 x 5.9 / 7.9	Pump function	Pressure Pump
			Pump type	Immersion Pump
Electronics			Dimensions and volumes	
Interfaces		USB	Weight lbs	84.9
Temperature control		PID1	Barbed fittings inner diameter mm	8/12 mm
Absolute temperature ca	libration	1 Point Calibration	Dimensions in. ($W \times L \times H$)	13 x 18.5 x 29.1
Temperature display		LED	Filling volume l	8 10
Temperature setting		Keypad	Pump connections	M16x1 male
Temperature values			Included in delivery	
Setting the resolution of display °C	the temperature	0.1	2 Barbed fittings for tubing 8 and 12 mm ID. (Pump connections M16x1 male)	
Working temperature ran	ge °C	-35 +150		
Temperature stability °C		±0.03		



Ambient temperature °C	+5 +40
Setting the resolution of the temperature	0.01 0.1

All Benefits



Brilliant.

Very bright display makes it easy to read even from a distance.



Switch on. And off you go. Intelligent operating concept. Ready for operation with just a few quick and easy steps.

All operating controls and safety functions are

accessed easily and comfortably from the front.



Timer. Integrated.

CORIO circulators include an integrated timer function. When the set time has elapsed, a signal sounds and the device switches off. Setting range: 0 ... 999 minutes.



Exact.

You can rely on it. PID1 control and 'Active Cooling Control' make the new CORIO precise and perfect.



Connection. Easy.

Inclined pump connections (M16×1) facilitate the connection of applications. Each unit includes 2 barbed fittings of 8/12 mm diameter each.



Connectivity. Remote control made easy. CORIO CD circulators feature a USB connection.



ATC. Absolute Temperature Calibration, 1-point calibration (CD).



Mobile. Extra easy handling. Integrated castors for easy repositioning of refrigerated circulators.



Space saving. Free up space. Place your JULABO Circulator right next to an application, another unit, or wall. That saves space. This is made possible by eliminating vents and

connections on the sides.



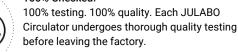
Locked in. The lockable power plug guarantees safe connection. More process safety.

Everything at the front.



Early warning system for low liquid level Maximum safety for applications, optical and audible alarm, allows user to refill bath fluid before the unit shuts down

100% Checked.

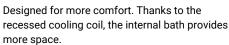




Handle with ease.

Makes day-to-day work easy. Comfortably move your CORIO around by using the ergonomic handles (front and rear).

More bath.





Condensation protection.

Superb design solution. Integrated ventilation directs air over the bath lid and minimizes condensation.





Green technology.

Development consistently applied environmentally friendly materials and technologies.



Modern. Reliable. High-grade components in every JULABO

Circulator – platinum sensors, proven motor technology, CAN-Bus communication and much more.



Satisfied customers.

11 subsidiaries and more than 100 partners worldwide guarantee fast and qualified JULABO support.



Solid. Minimized energy loss through high-quality insulation.



Tidy. The special drain tap for easy draining of bath fluids without tools.



JULABO. Quality. Highest standards of quality for a lon

Highest standards of quality for a long product life.



Quick start.

Individual JULABO consultation and comprehensive manuals at your disposal.



Internal. External.

The pump is controlled via a lever located directly below the display. Easily change between internal and external circulation.

Safety.



CORIO CD and CP comply with Class III (FL) according to DIN 12876-1 and switches off automatically in case of high temperature or low liquid level alarm.

Services 24/7.

Around the clock availability. You can find suitable accessories, data sheets, manuals, case studies, and more at www.julabo.com.

Stable.

Rubber feet allow for a secured footing of your CORIO to prevent damage to your laboratory equipment.



Touching permitted.

Optimum safety. The ergonomic plastic handle protects your fingers from hot surfaces.



Quick support

If an error occurs, the integrated Black-Box function permits fast diagnosis by the JULABO service team